Specifications

Мо	del	RL-HX700	RL	-HW700	RL-HU700
Display Technology		Liquid Crystal Display			
LCD panel		3x0.63"(4:3)	3x0.64"(16:10)		
Brightness		7000 lm	70	000 lm	7000 lm
Resolution		XGA (1024x768) Supports highest to WUXGA		(1280x800) ghest to WUXGA	WUXGA (1920x1200)
Number of pixels		786,432 (1024 x 768) x3, total of 2,359,296 pixels		(1280 x 800) x3, 072,000 pixels	2,304,000 (1920 x 1200) x3 total of 6,912,000 pixels
Contrast		350000:1			
Center to corr	ner uniformity		2	≥ 90%	
Lens		F1.6~2.25 · f=16.09~25.75mm · Manual zoom (1.6x) · Manual focus			
Screen size		30"~300"			
Throw distance		0.72m~12.39m	0.71m~12.16m		
Throw Ratio		1.23~2.01	1.14~1.86		
Light source (service life)		Laser diode (Normal mode: 20000h, Eco mode: 25000h)			
Lens Shift		Vertical: +50% (Manual) Horizontal: ±10% (Manual)	Vertical: +50% (Manual) · Horizontal: ±10% (Manual)		
Keystone (Correction	l Vertical: ±40° (Auto, Manual) ∙ Horizontal: ±15° (Manual)		5° (Manual)	
	PC	DVI-D ×1 · VGA (D-sub 15pin) ×1			
Input	Audio	Audio in: mini jack ×1 (3.5mm)			
Terminals	Video	HDMI ×1 · Video ×1 (RCA)			
	Others	USB ×2 · HDBaseT (Optional)			
Output terminal		VGA (D-sub 15pin) ×1 · Audio out (Mini-jack) ×1 (3.5mm)			
Control	terminal	RS232 (D-sub 9pin) ×1 · RJ-45 ×1 (Control)			
PC input signal		PC-VGA,SVGA,XGA,SXGA,WXGA,UXGA,WUXGA / Mac			
Video input signal		PAL,SECAM,NTSC (480i,480p,565p,576i,576p,720p,1080i,1080p)			
Scanning I	Frequency	Horizontal: 15~90kHz · Vertical: 50~85Hz			
No	ise	Normal mode: 39dB · Eco mode: 35dB			
Projection method		Ceiling/floor · front/rear (Auto Image Rotation)			
Spea	aker	10W×1			
Wei	ght	12.2kg			
Dimensior	n (WxHxD)	545×135×340mm (not incl. protruded part)			
Power supply		100~240V AC (50/60Hz)			
Power Consumption		550W max (≤ 0.5W when Standby mode set to Eco)			
Operating environment		Operating temperature: 0°C~40°C \cdot operating humidity: 20%~80% (non-condensation)			
Standard	accessory	V	Vireless remote	e control, power coro	
Function		 Built-in LAN for remote monit DICOM simulation mode Overheat automatic shutdow Quick start and Quick off One-button black screen function 	n function	 Password locki 	th PJ-Link 、AMX 、Crestron ng and anti-theft lock latch des for colored screen surfac



Projection distance

RL	RL-HX700 (4:3 aspect ratio)					
S	creen size (inch)	min. (wide) (meters)	max.(tele) (meters)			
	30"	0.72	1.19			
	80″	2.00	3.26			
	100"	2.50	4.09			
	150″	3.77	6.17			
	200″	5.04	8.24			
	300″	7.59	12.39			

RL-HW700 (16:10 aspect ratio)

Screen size (inch)	min. (wide) (meters)	max.(tele) (meters)			
30"	0.71	1.17			
80″	1.96	3.20			
100"	2.46	4.02			
150″	3.70	6.05			
200″	4.96	8.09			
300″	7.45	12.16			

RL-HU700 (16:10 aspect ratio)

Screen size (inch)	min. (wide) (meters)	max.(tele) (meters)
30"	0.71	1.17
80″	1.96	3.20
100"	2.46	4.02
150″	3.70	6.05
200″	4.96	8.09
300″	7.45	12.16

* Approximate throw distances shown adove were calculated on lens design specifications.
 * Please note that up to 5% deviation may result due to lens variation.

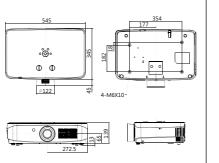
Dimension

* These specifications and the productdesign are subject to change without notice.

Terminal interface



Distributed by:



Unit: mm

ROLY

TAIWAN ROLY TECHNOLOGY CO., LTD 3F-13, No.14, Lane 609, Section 5, Chongxin Rd., Sanchong Dist., New Taipei City, Taiwan, R.O.C.

www.roly-global.com



Exclusive 3LCD Fully Enclosed Projectors

Optical Short Throw Zoom Projector Suitable for All Kinds of Environment


























- Technology patent of projector's three-chip laminating device
- Technology patent of enclosed cooling system
- Technology patent of ingenious laser optical path system
- Technology patent of light source & optical path system
- nology patent of fluorescence exciting optical path system

Original Fully-Enclosed Laser Projector



High brightness, precise color, long-term uninterrupted use, easy to adapt to various complex installation environments, suitable for museums, professional exhibitions

Excellent image guality and low attenuation, combined with sensory experience such as sound and light images, suitable for event stage, interactive entertainment, theme park

High chroma, high brightness, reliable performance, effective dust isolation, filter free, suitable for bright environment monitoring systems, educational and commercial applications



RL-HX700

RL-HW700 **RL-HU700** 7000 lm WXGA 7000 lm WUXGA



 ROLY original optical len •Made in Japan High Optical Efficiency, with low lumen depreciation Supports WUXGA Throw ratio 0.68-0.86 · 1.2X zoom ratio

Suitable for All Kinds of Environment



■ Fully enclosed structural design ■ Internal circulating cooling system

Dust is a fatal killer to a projector. Over 90% of projector failure, performance deterioration, and picture brightness attenuation are attributed to the cause of dust. ROLY laser projector has the IP6X level of enclosed light machine. The structure from the light source, light machine to the circulating cooling air channel are using fully-enclosed design, effectively isolating ingress of dust, ensuring the projector's picture quality and stability, increasing the service life and creating a real fully enclosed laser projector.

(ICCS)

ROLY owned patented ICCS technology uses the enclosed cooling principle - the external cooling system and the internal loop cooling system, which keeps the internal optical system having a good constant temperature environment. The enclosed structure

isolates the attack from dust and ensures stable performance of projector.



Rich color permance, Low brightness attenuation

No Light-Source Replacement for 20,000 hours

also solve problem of lumen depreciation.

After the real test of 12,000 hours, the

brightness has no obvious attenuation. It

presents high quality and also significantly

reduces the maintenance cost.


It uses stable and reliable laser light source, having an ultra-long service life of 20.000 hours. It can save more than 30% of energy compared, and



temperature adjusting (ECTA) laser light source technology The ECTA technology lets the projector have

high-performance and simple optical elements to achieve an ultra-high luminous efficiency conversion rate. Compared to projectors with the same power consumption, it has higher brightness. It can execute color temperature adjustment to the projector via different mode selections on the projector, which increases the fineness level of the picture, showing a detailed and clear picture.

ROLY fully-enclosed projector experiment co





Equipped with easy-to-use features

Free and Flexible Installation without restrictions

Free 360° projector cabinet installation for fiexible projection from almost any angle. It makes installation easier.

Lens Shift Function

High-setting vertical and horizontal lenses optical shift function, which will not affect its picture quality. The projector can be installed or placed more easily and flexibly.

Corner Keystone Correction

This function is design for four screen corners and Horizontal / Vertical Corner Keystone Correction in order to adjustments for a distortion image.

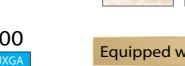
Smart Temperature Control System

The built-in smart temperature control system can monitor the projector internal temperature in real time. It also smartly controls the fan speed to automatically adjust the projector's working temperature, maintaining the projector in a good and constant temperature environment, which increases the projector's stability and

Other features

prolongs its service life.

- Ultra-powerful color filtration function
- DICOM simulation mode
- Auto Image Rotation
- Built-in LAN for remote monitoring
- USB Memory Viewer







Ingenious electronic color



Low picture brightness attenuation

Enclosed circulation principle

 $\rightarrow \rightarrow \rightarrow \rightarrow \rightarrow$

4= 4= 4= 4=

Dust will easily cause the projector to fail by short-circuiting and its long-time accumulation will attach to the light machine, that forms colorful images, and cause picture brightness rapidly to attenuate. ROLY projectors can completely isolate dust and solve the serious problem of light attenuation. Its picture is still bright and colorful even after use for a long period of time.

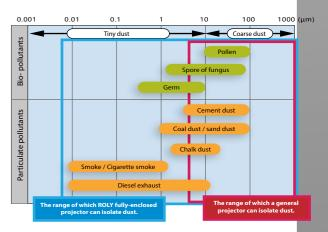
Cool side of

Cooled by

Hot side

of the

heat sink



Filter-free design

Since the entire projector uses a fully-enclosed structure design, it can block dust from entering without the need of using a filter, thus prolonging the internal optical element's service life. With the ingenious fully-enclosed internal circulating cooling system (ICCS), it can achieve high cooling performance ensuring that the projector is stable, significantly reducing maintenance cost, low consumables, environment-friendly and cost saving.

